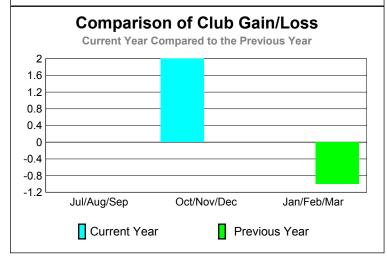


GMT: Anthony 'Tony' J Benbow Location: AUSTRALIA GMT CA: 7

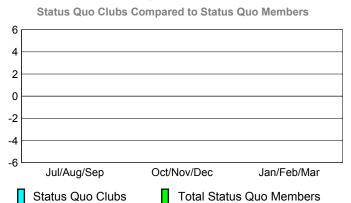
	<u>Club</u> Results 2009-2010				<u>Clubs</u> 2008-2009
Month	New Club <u>Goal</u>	Actual New <u>Clubs</u>	Actual Dropped <u>Clubs</u>	Gain/ Loss of <u>Clubs</u>	Gain/ Loss of <u>Clubs</u>
Jul/Aug/Sep	0	0	0	0	0
Oct/Nov/Dec	1	2	0	2	0
Jan/Feb/Mar	0	0	0	0	-1
Totals	1	2	0	2	-1

CLUBS

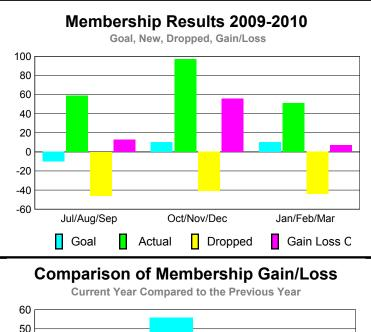
Club Results 2009-2010 Goal, New, Dropped, Gain/Loss 2 1.6 1.2 0.8 0.4 Jul/Aug/Sep Oct/Nov/Dec Jan/Feb/Mar Goal Actual Dropped Gain Loss C

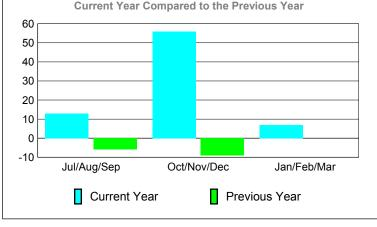


YTD Status Quo Clubs 2009-2010

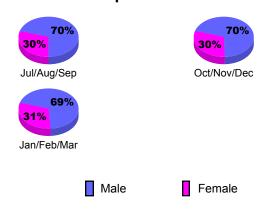


		NEN	<u>BERSH</u>	<u>IIP </u>	
	<u>Membership</u> Results				<u>Membership</u>
	2009-2010				2008-2009
	Net	Actual	Actual	Gain/	Gain/
	Memb	New	Dropped	Loss of	Loss of
Month	Goal	<u>Memb</u>	<u>Memb</u>	<u>Memb</u>	<u>Memb</u>
Jul/Aug/Sep	-10	59	-46	13	-6
Oct/Nov/Dec	10	97	-41	56	-9
Jan/Feb/Mar	10	51	-44	7	0
Totals	10	207	-131	76	-15





Gender Comparison 2009-2010



2009-2010 GMT Quarterly Report for District (or Undistricted) District 201Q2 PAPUA

35 30

25 20

15 10

5

Jul/Aug/Sep

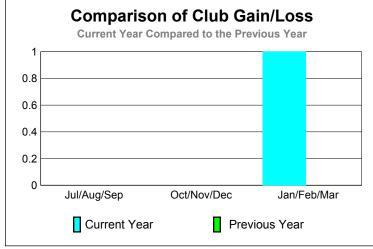
Current Year



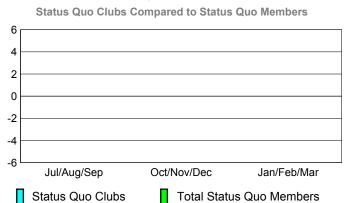
GMT: Anthony 'Tony' J Benbow Location: PAPUA NEW GUINEA GMT CA: 7

	<u>Club</u> Results 2009-2010				<u>Clubs</u> 2008-2009
Month	New Club Goal	Actual New <u>Clubs</u>	Actual Dropped <u>Clubs</u>	Gain/ Loss of <u>Clubs</u>	Gain/ Loss of <u>Clubs</u>
Jul/Aug/Sep	0	0	0	0	0
Oct/Nov/Dec	0	0	0	0	0
Jan/Feb/Mar	0	1	0	1	0
Totals	0	1	0	1	0

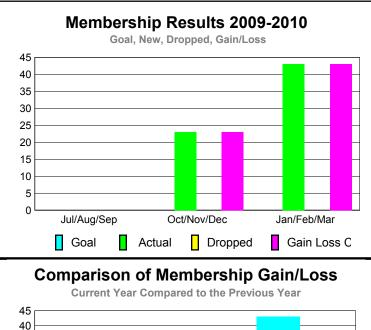
Club Results 2009-2010 Goal, New, Dropped, Gain/Loss 1 0.8 0.6 0.4 0.2 0 Jul/Aug/Sep Oct/Nov/Dec Jan/Feb/Mar Goal Actual Dropped Gain Loss C



YTD Status Quo Clubs 2009-2010



MEMBERSHIP					
		Member	Membership		
		200	2008-2009		
	Net	Actual	Actual	Gain/	Gain/
	Memb	New	Dropped	Loss of	Loss of
Month	Goal	Memb	<u>Memb</u>	Memb	<u>Memb</u>
Jul/Aug/Sep	0	0	0	0	0
Oct/Nov/Dec	0	23	0	23	0
Jan/Feb/Mar	0	43	0	43	0
Totals	0	66	0	66	0



Gender Comparison 2009-2010

Oct/Nov/Dec

Jan/Feb/Mar

Previous Year

